### The company reserves the right to alter, change or modify the product or product specifications without prior warning. Please refer to the installation guides for technical information.

#### FIXED WALL HEAD - GRAVITY PUMPED

CONCEALED

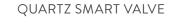
#### DIMENSIONAL DRAWINGS


STAR STOP

AQUALISA

**ISYSTEM™** 

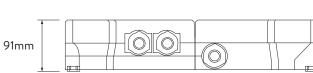
#### CONTROLLER





163mm

## 445mm 268mm 47mm 183mm 47mm 183mm 47mm 183mm 91m 165mm



515mm



# AQUALISA ISYSTEM™ CONCEALED



FIXED HEAD - GRAVITY PUMPED

.....

#### TECHNICAL SPECIFICATIONS

Minimum pressure requirements	Quartz Smart Valve must be sited no higher than the base level of the cold water cistern (Gravity Pumped)
Maximum pressure requirements	1bar (Gravity)
Quartz Smart Valve inlet fitting connections	15mm push fit
Valve inlet centres	48mm
Inlet supply positions	Hot right, cold left
Quartz Smart Valve outlet fitting connection	15mm push fit
Permissible Quartz Smart Valve sitting location	Loft, airing cupboard, under bath
Supply temperature	Cold inlet temperature 1°C (minimum) Cold inlet temperature 15°C (maximum) Hot inlet temperature 65°C (maximum)
Water system	Gravity
Features	One touch start/stop control
	LED display indicates when pre-selected temperature has been reached
	Boost button for enhanced flow
	Compatible with wired remote control
Colour	Chrome
Guarantee period	5-year guarantee – shower unit
	2-year guarantee – shower head
Approvals	CE Marking
	BEAB