# PM2 CSHXVO C

## PRISM Shower Range Prism Exposed Concentric Chrome

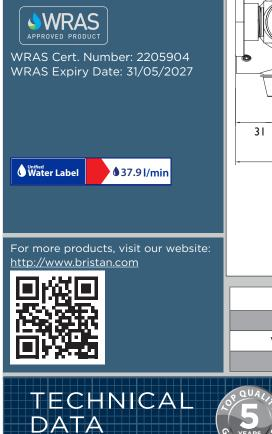
Shower Valve Only



### Features:

- 15mm inlet connections
- Easy replacement with adjustable inlets so you can use on existing pipework centres between 136mm and 158mm
- Thermostatic cartridge with preset temperature stop at 42°C
- Supplied with 2 x 8L/min flow regulators
- Bottom outlet

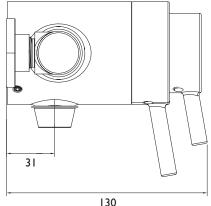
### **Product Certifications:**

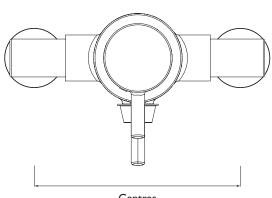


SHEET

Specification				
Finish/Colour:	Chrome			
Main Construction Material:	Brass			
No of Controls:	2			
Shower Type:	Bar			
Shower Head Type:	None			
Shower Kit:	N/A			
Valve/Cartridge Type:	Thermostatic Cartridge			
Maximum Hot Water Supply Temperature <sup>o</sup> C:	65			
Plumbing System Suitability:	Suitable for all plumbing systems			
Minimum Dynamic Pressure (bar):	0.2			
Maximum Dynamic Pressure (bar):	5.0			
Maximum Static Pressure (bar):	10			
Connection Inlet:	15mm Compression			
Connection Outlet:	15mm Compression			
Isolation Valve Included:	No			
Check Valve Included:	Yes			

#### Dimensions (measurements in mm)





Centres 136-158

D4

http://www.bristan.com									
県海島	Flow Rates (I/min)								
	System Pressure (bar)	0.2	0.5	1	2	3	5		
<b>治防禦</b>	Valve Only/Largest FR (mixed)	4.9	15	21.9	31	37.9	49		
E17 K-461	With Flow Limiters (mixed)	4.5	11.8	14.1	13.8	13.6	10.6		
TECHNICAL DATA	SP QUALIN S VEARS P		3R			X			

Bristan, Birch Coppice Business Park, Dordon, Tamworth, B78 ISG. Web Site: www.bristan.com Telephone: 0330 026 6273. Email: enquire@bristan.com. \* - Non-chrome product finishes carry a 3 year guarantee on finish. See www.bristan.com/guarantees for more information. The information contained on this page was correct at date of issue. Fitting Dimensions are provided as a guide only. Some variation may occur due to manufacturing tolerances. Bristan pursues a policy of continuous improvement in design and performance of its products and so reserves the right to change specifications without prior notice.