### **USER MAINTENANCE**

### Cleaning

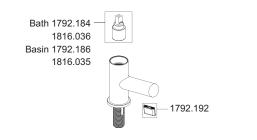
Many household cleaners contain abrasives and chemical substances. and should not be used for cleaning plated or plastic fittings. These finishes should be cleaned with a mild washing up detergent or soap solution, and then wiped dry using a soft cloth.

### **SPECIFICATION - PRESSURES**

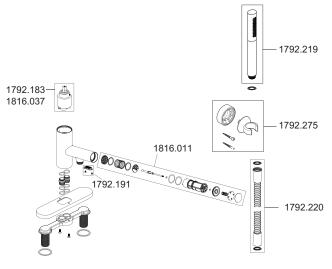
Minimum maintained pressure: 0.1 bar (10 kPa) - Maximum maintained pressure: 5.0 bar (500 kPa)

### SPARE PARTS

### Basin / Bath Pillar



### Bath Filler / Bath Shower Mixer



### **CUSTOMER SERVICE**

Helpdesk Service

**Mira Showers Website** 

(www.mirashowers.co.uk)

Spares and Accessories

Mira spares and accessories.

purchase.

FAQ's.

Ring our Customer Services Team for

product advice, to purchase spare parts

or accessories. We will need you to have

vour model name or number and date of

From our website you can download

additional user guides, diagnose faults,

purchase our full range of accessories

and popular spares and refer to our

We hold the largest stocks of genuine

Contact us for a price or visit our

website to purchase items from our

accessory range and popular spares

(Only available in the United Kingdom).

### Guarantee

Your product has the benefit of our manufacture's guarantee which starts from the date of purchase. This guarantee only applies in the United Kingdom and Republic of Ireland. Within the guarantee period we

will resolve defects in materials or workmanship, free of charge, by repairing or replacing parts or product as we may choose.

This guarantee is in addition to your statutory rights and is subject to the following conditions :

The guarantee applies solely to the original installation under normal use and to the original purchaser only. The product must be installed and maintained in accordance with the instructions given in this guide. Replacement under this guarantee does not extend the original expiry date. The guarantee on any replacement parts or product ends at the original expiry date.

### The guarantee does not cover:

Non product faults (such as damage or performance issues arising from incorrect installation, improper use, inappropriate cleaning, lack of maintenance, build up of limescale, frost damage, corrosion, chemical attack, system debris or blocked filters) or where no fault has been found with the product. Water or electrical supply, waste and

isolation issues.

Compensation for loss of use of the product or consequential or indirect loss of any kind

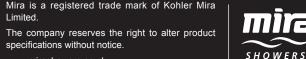
Wear and Tear.

Accidental or wilful damage.

Products purchased ex-showroom display.

What to do if something goes wrong If your product does not function

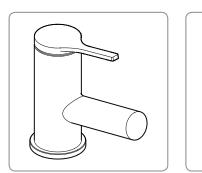
correctly when you first use it, contact your installer to check that it is installed in accordance with the instructions in this manual. If this does not resolve the issue, contact us for help and advice.

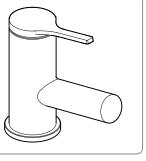


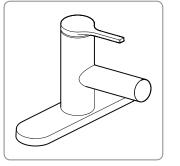
www.mirashowers.co.uk

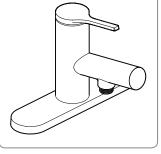
1214419-W2-B

## Mira Evolve Taps









### **TOOLS REQUIRED**



### GENERAL

Make sure that the item is installed by a competent installer.

Shut off the main water supply.

The installation must comply with the "Water Supply Regulations 1999 (Water Fittings)" or any particular regulations and practices specified by the local water company or water undertakers.

### These instructions must be left with the user

Installation and User Guide

Showering perfection



A KOHLERCOMPANY

# Fax: 01242 282595 contactus

Gloucestershire GL52 5EP To Contact Us: Eire Only



By Post: Mira Customer Services Dept, Cromwell Road, Cheltenham,

Telephone: 01 531 9337 E-mail: CustomerServiceEire@ mirashowers.com

© Kohler Mira Limited, July 2014

### PATENTS

Design Registration: 001352462

### **GUARANTEE**

### Guarantee

The Mira Evolve has been designed for domestic use only, Mira Showers guarantee the Mira Evolve against any defect in materials or workmanship for a period of **five** years from the date of purchase.

For non-domestic installations, Mira Showers guarantee the Mira Evolve against any defect in materials or workmanship for a period of **one** year from the date of purchase.

For terms and conditions, refer to the back cover of this guide.

Recommended Usage	
Domestic	$\checkmark$
Light Commercial	✓
Heavy Commercial	×
Healthcare	×

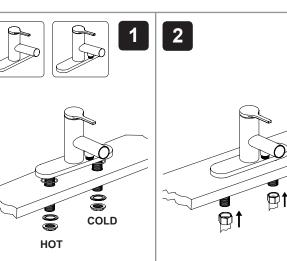
### **Bath Filler**

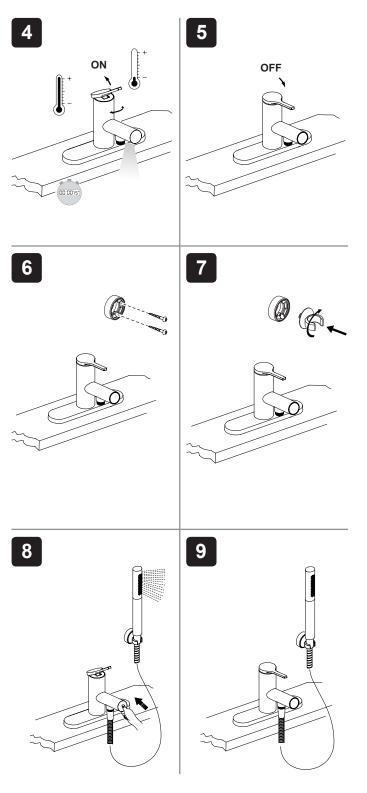
Water supplies shall be at reasonably balanced pressures from a common source (e.g. hot and cold supplies both from the same storage or both from a supply pipe). Where the fitting is supplied from unbalanced supplies (e.g. hot and cold supplies from separate sources) an '**Approved' single check valve** or some other no less effective backflow prevention device shall be fitted immediately upstream of both hot and cold water inlets.

### **Bath Shower Mixer**

Because the shower hose and handset is capable of dropping below the spill-over level of the bath which could lead to contamination from back-siphonage of Fluid Category 3 water, an '**Approved' single check valve** or some other no less effective backflow prevention device shall be fitted immediately upstream of both hot and cold water inlets.

A minimum gap of 40 mm is required between the showerhead and the spillover level of any toilet, bidet or other appliance with a Fluid Category 5 backflow risk.





INSTALLATION

Basin / Bath Pillar

